# **GPS Active Antenna Module**

## APAMPJ-133

RoHS/RoHS II compliant Lead in copper alloy exemption (6c); and Lead in glass exemption (7c-I)



**ESD Sensitive** 

41.0 X 34.0 X 14.5mm

### **MSL** level: Not Applicable

#### **FEATURES:**

- GPS External Module 1575.42MHz
- Compact design 41 x 34 x 14.5mm
- Patch with low gain LNA
- Low gain to reduce chance of saturation of RFIC
- Gain (13dBm min / 17dBm max)
- Out of band rejection 83dB min
- DC Supply (2.7V min / 5.5V max)
- Easy to install (adhesive tape base)
- RoHS/RoHS II compliant
- 2J Technology

### **▼ TYPICAL APPLICATIONS:**

- Automotive Navigation
- Tracking Systems
- GPS Navigation in urban canyons

### > STANDARD SPECIFICATIONS:

#### Antenna

Parameters	Min.	Тур.	Max.	Units	Note
Center Frequency		1575.42		MHz	
Bandwidth	10			MHz	
VSWR at Center Frequency			1.5:1		
Polarization Model		RHCP			(Right Hand Circular Polarization)
Impedance		50		Ω	
Gain		4		dBic	(Based on 70× 70mm ground plane)

Low Noise Amplifier (LNA)

Parameters	Min.	Typ.	Max.	Units	Note
Center Frequency		1575.42		MHz	
DC Voltage	1.8		5.0	V	
Gain	13	15	17	dB	(Without cable +25°C± 10°C)
Out-of-band Rejection (Absolute	83			dB	(fo+100MHz)
Value)	53			dB	(fo-100MHz)
Output VSWR			2.0		
Noise Figure			2	dB	
			3		(@ 1.8V)
DC current			7	mA	(@ 3.3V)
			12		(@ 5.0V)
Power			60	mW	

#### Overall (complete module including RF connector)

` 1	0				
Parameters	Min.	Тур.	Max.	Units	Note
Center Frequency		1575.42		MHz	
Gain	14	16	18	dBic	(Based on 70x70mm ground plane.)
Output VSWR			2.0		
Impedance		50		Ω	
Operating Temperature	-40		+85	°C	





# **GPS Active Antenna Module**

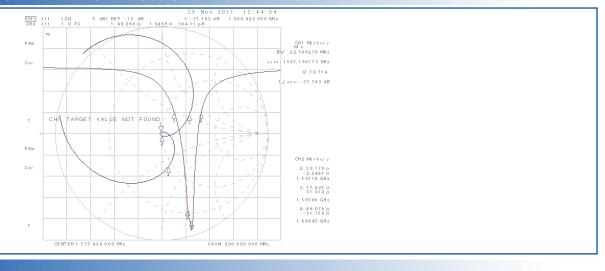
**APAMPJ-133** 

RoHS/RoHS II compliant Lead in copper alloy exemption (6c); and Lead in glass exemption (7c-I)

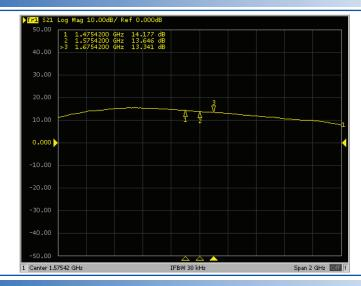


41.0 X 34.0 X 14.5mm

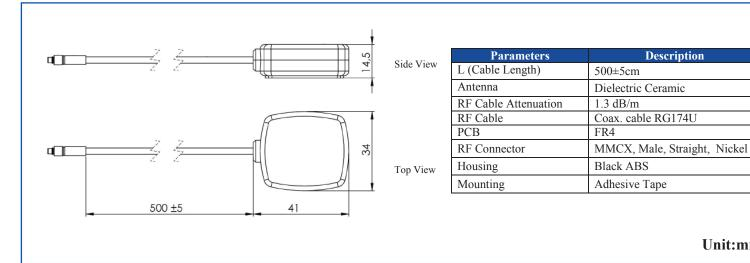
### > ANTENNA'S IMPEDANCE AND RETURN-LOSS CHARACTERISTICS



### **► ANTENNA S21 GAIN**



## **OUTLINE DRAWING:**



ABRACON IS ISO9001:2008 CERTIFIED



**Description** 

Unit:mm

# **GPS Active Antenna Module**

**APAMPJ-133** 

RoHS/RoHS II compliant Lead in copper alloy exemption (6c); and Lead in glass exemption (7c-I)



## **PACKAGING:**

Antenna is packaged in 100x200x0.1mm size poly bag. There are 300pcs in 465x310x250mm size box.



### **CAUTION:**

- (1) Do not apply excess mechanical stress to the component body or terminations. Do not attempt to re-form or bend the components as this will cause damage to them.
- (2) Do not expose the component to open flame.
- (3) This specification applies to the functionality of the component as a single unit. Please evaluate your specifications before mounting this product.

**ATTENTION:** Abracon Corporation's products are COTS – Commercial-Off-The-Shelf products; suitable for Commercial, Industrial and, where designated, Automotive Applications. Abracon's products are not specifically designed for Military, Aviation, Aerospace, Life-dependant Medical applications or any application requiring high reliability where component failure could result in loss of life and/or property. For applications requiring high reliability and/or presenting an extreme operating environment, written consent and authorization from Abracon Corporation is required. Please contact Abracon Corporation for more information.



